## **HID Common Interior Signs**

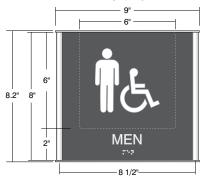
Wall Mount, Single Face

# **Restroom Identification**

#### Typical 8 1/2" x 8" Restroom Tactile Pictogram and Copy with Braille

#### **Top View**

#### **Front View**



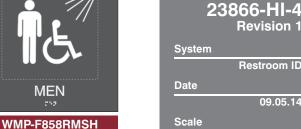


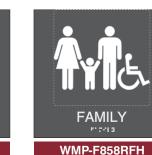




















MEN

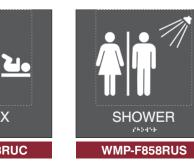
WMP-F858RMC





UNISEX

WMP-F858RUH





## Restroom ID Drawn By **Quote Number** Salesperson Salesperson **Drawing Notes** All sign components of Extruded Aluminum Clear Matte Acrylic Black Micro Dot Formica Paper Inserts Black Rubber Dividers

Drawing #

**Revision 1** 

09.05.14

2" = 1'

MDB

XXXXX

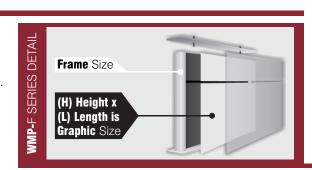
### **Notes about Restroom ID Signs:**

- Restroom Signs have Two Style Options: Flat Front (shown) and Radius Front.
- Lens Heights are 8", 9" and 10".
- Lens Widths are 7", 8", 8 1/2", 10".
- Simulated Aluminum Endcaps are standard. Wood and Marbled Acrylic are available.
- ADAAG Compliant Tactile Pictograms must sit inside a 6" x 6" Open Area.
- ADAAG Compliant Tactile Copy is between 5/8" and 2" tall. Helvetica is the most common ADAAG Font used.

WOMEN

WMP-F858RWC

 A Paper Insert sits between the Clear lens and Formica backer. It can be supplied by us or printed and installed vourself. Be aware that the Tactile Copy and Pictogram must contrast the Paper Insert color.





 5/8" ADAAG Compliant Raised Tactile Copy • 1/4" ADAAG Compliant

Clear Braille 2 Copy









